C. J. Schumacher B.Tech (Arch.Sci.), B.A.Sc.(Civ.Eng.), M.A.Sc.(Bldg.Sci.)

When R-Value Doesn't Measure Up

NESEA Building Energy10



Outline

- Why R-Values?
- Heat, Temperature & Heat Flow
- Insulating Materials
- Building Enclosure Assemblies
 - Thermal Bridging
 - Air Movement
- The Thermal Metric Research Project



Why Insulate?

- Occupant Comfort
- Energy Savings
- Control surface and interstitial condensation
- Save distribution and plant costs (Capitol)
- Meet Codes and specs minimum required R-Values



Why R-Values?

• FTC 16 CFR Part 460

"The R-value Rule specifies substantiation and disclosure requirements for thermal insulation products used in the residential market, and prohibits certain claims unless they are true."



What are R-Values?

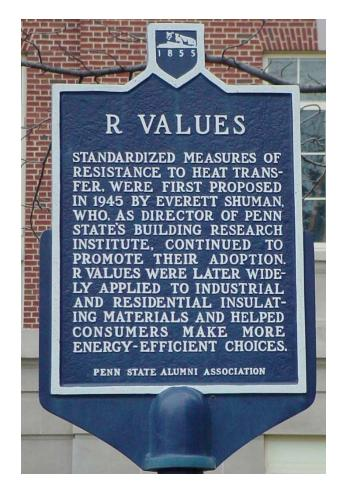
• FTC 16 CFR Part 460

"R-value is the numerical measure of the ability of an insulation product to restrict the flow of heat and, therefore, to reduce energy costs—the higher the R-value, the better the product's insulating ability."



R-Value

- Proposed in 1945 by Everett Schuman, Penn State's Housing Research Institute
- Property of a material
- Measurement of resistance to heat flow





Heat Flow

- Heat
 - A form of energy
- Temperature
 - A measure of the amount of thermal energy

Form of Energy	Measure
Light	Lux, Lumens
Sound	Decibels
Air Pressure	Pa, in. H20
Heat	°C, °F

- Heat Flow
 - The movement of heat energy from one area to another



Heat Flow

- Almost always moves from more to less
- Rate of flow depends on
 - Temperature Difference
 - Material Properties
 - Type & Mode of Heat Flow



Heat Flow

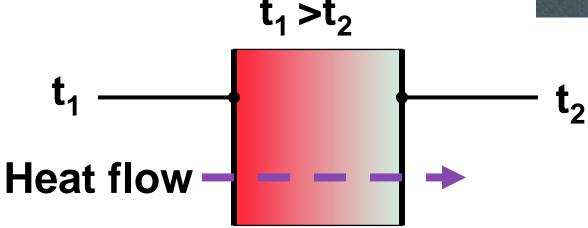
- Type of Heat flow
 - steady-state or dynamic
 - one-, two- or three-dimensional
- Mode of Heat Flow
 - Conduction
 - Convection
 - Radiation



Conduction

- Heat Flow by direct contact
- Vibrating molecules
- Most important for solids (e.g. holding a bag of ice)



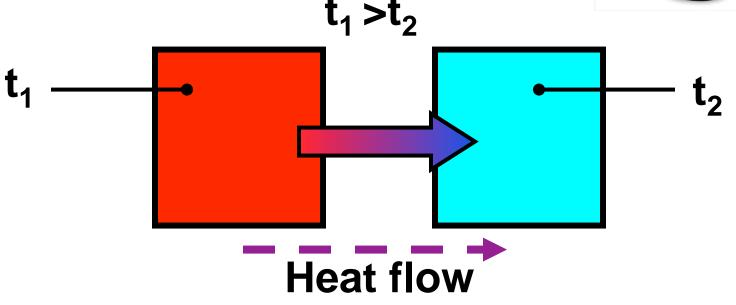




Convection

- Heat Flow by bulk movement of molecules
- Most important for liquids and gases (e.g. air flow forced by fan)

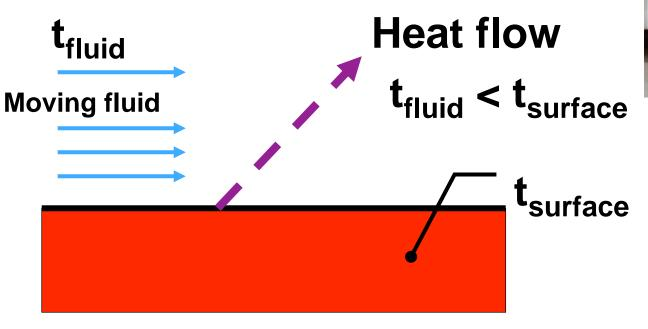






Convection

- Also heat flow from solid to liquid or gas
- Critical for surface heat transfer (e.g. radiators)

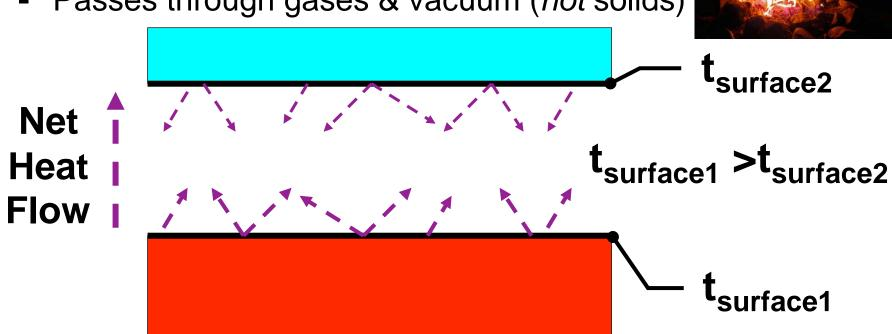






Radiation

- Heat flow by electromagnetic waves
- Heat radiates from all materials (e.g. campfire)
- Passes through gases & vacuum (not solids)





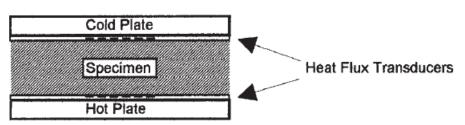
Radiation

- Important for surfaces, air spaces, voids
- Foil faced insulation, radiant barriers only work when facing an air space
- Radiation within *pores* important for high void insulation (e.g., glass batt)
- e.g. Thermos bottle



Measuring R-Values: ASTM C518

Conductivity Machine



- Known Area & Temperatures
 - typically 12x12 or 24x24 in.
 - mean 75F, cold side 50-55F, hot side 95-100F
- Measure Heat Flow
- Calculate

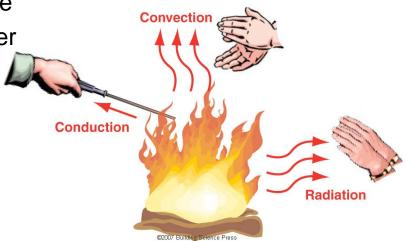
 $R - Value = \frac{Temp \ Diff}{Area \times Heat \ Flow}$





Benefits of R-Value

- Widely Accepted
 - FTC Regulation
- Simple to Measure
 - Material property
 - Commercially available test machines
- Easy to Communicate
 - ONE Number at standard temperature
 - Lumps all three modes of heat transfer into an *effective* conductivity
 - Conduction
 - Convection
 - Radiation





Limitations of R-Value

- Definition implies that R-Value is inverse of thermal conductivity
 - R = thickness / conductivity
- Only true if
 - *Effective* conductivity is constant
 - Material is homogenous
 - No temperature or airflow sensitivity
- Reasonable for some materials but probably not for real building assemblies under real conditions

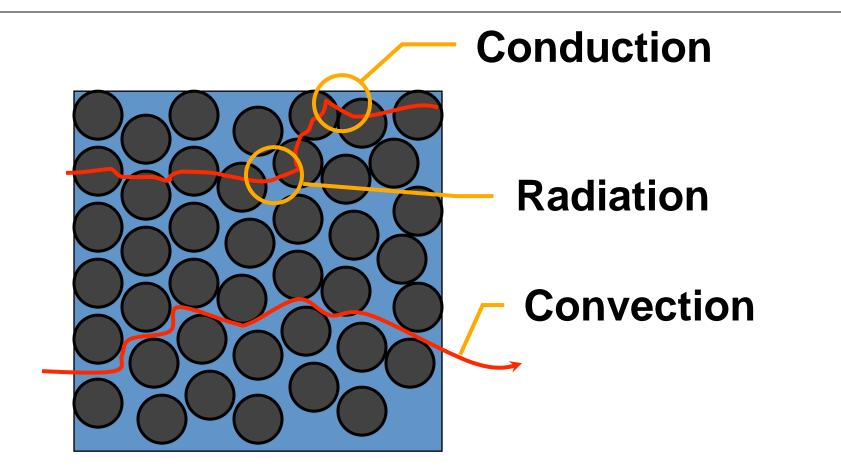


Materials

- Thermal conductivity (& resistance) varies with
 - material type (conduction, radiation)
 - density and pore structure
 - moisture content
 - temperature difference
- Combination of insulation of air + material
- Still air is about R6/inch
- Only gas fills (e.g. HCFC) can improve this



Materials



Hypothetical porous material



Fiberglass Insulation

- Little material
- Lots of interconnected voids
- Little surface area



Photo: www.thermapan.com



Expanded Polystyrene (EPS)

- Little material
- Some interconnected voids
- Lots of surface area

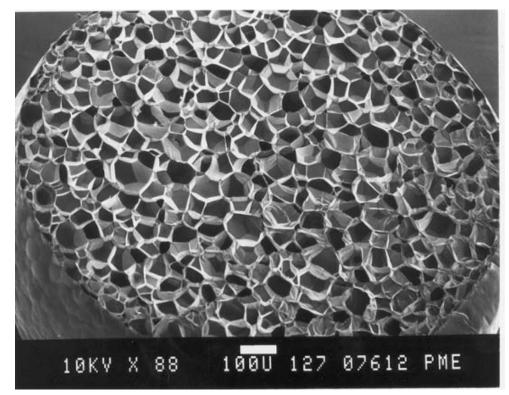


Photo: www.styreneproducts.com



Open Cell Polyurethane Foam (0.5lb ocSPF)

- More material
- Many interconnected voids
- Lots of surface area

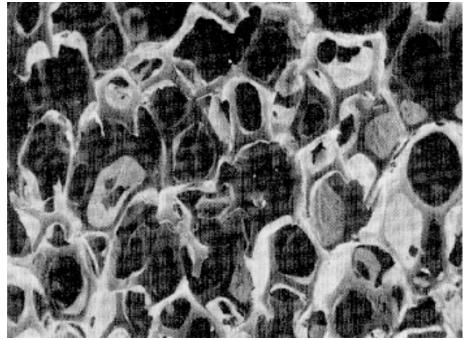


Photo: NRC-IRC



Closed Cell Polyurethane Foam (2lb ccSPF)

- More material
- Few interconnected voids
- Lots of surface area

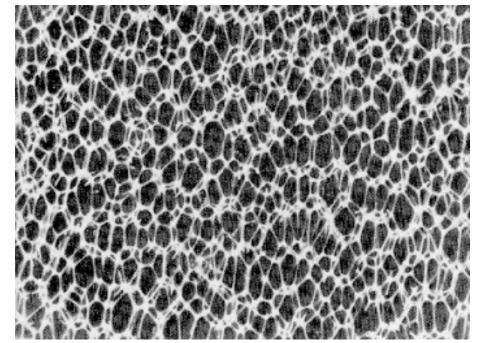


Photo: NRC-IRC



Phenolic Foam

- More material
- Few interconnected voids
- Lots of surface area

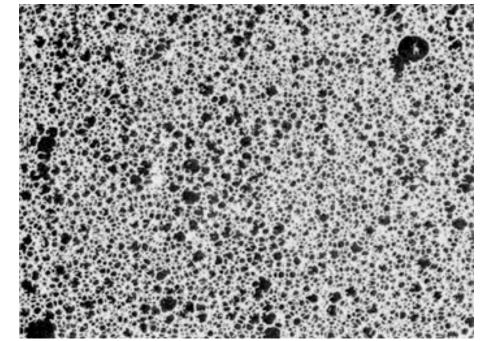


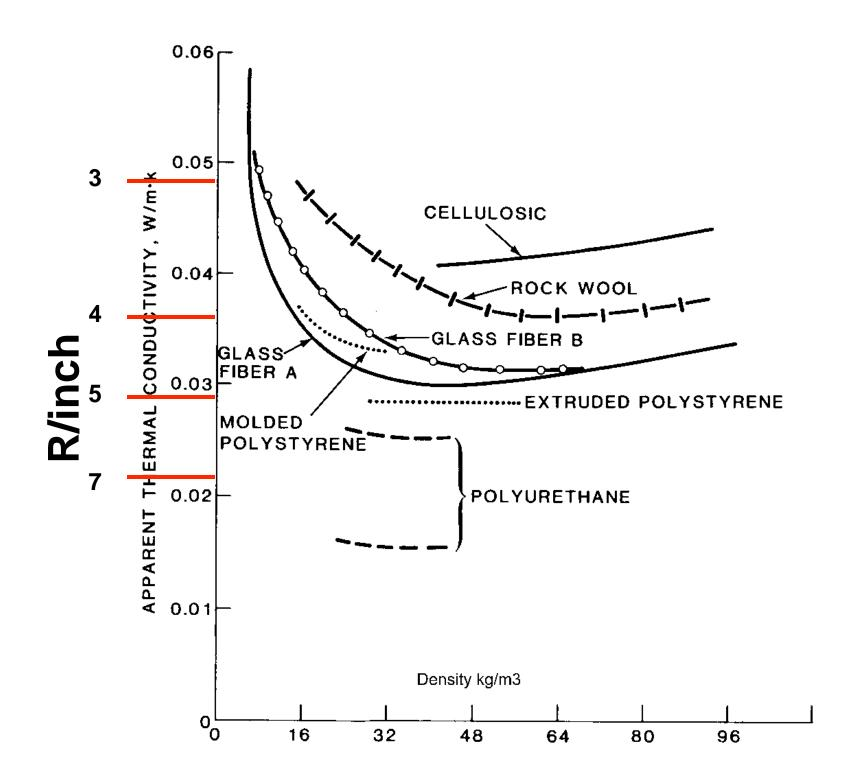
Photo: NRC-IRC



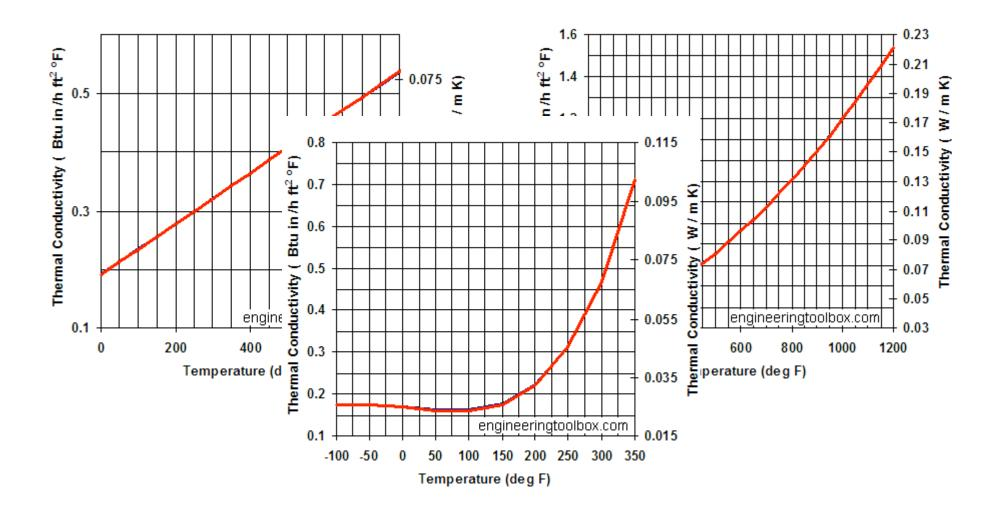
R-Value vs Material Density

- High conductivity and high density
 - e.g. wood R1/inch and 45 pcf
 - versus concrete R0.1/inch and 140 pcf
- Low conductivity and low density
 - e.g. glass batt R3.5/inch and 1 pcf
- Compromise
 - cellulose, R3.5/inch and 3 pcf





R-value vs temperature





Some R-Value Measurements...

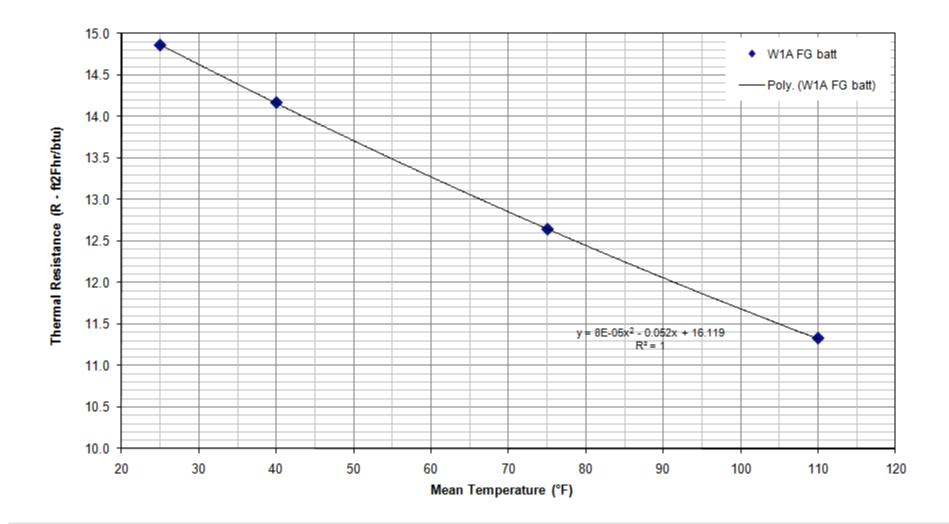




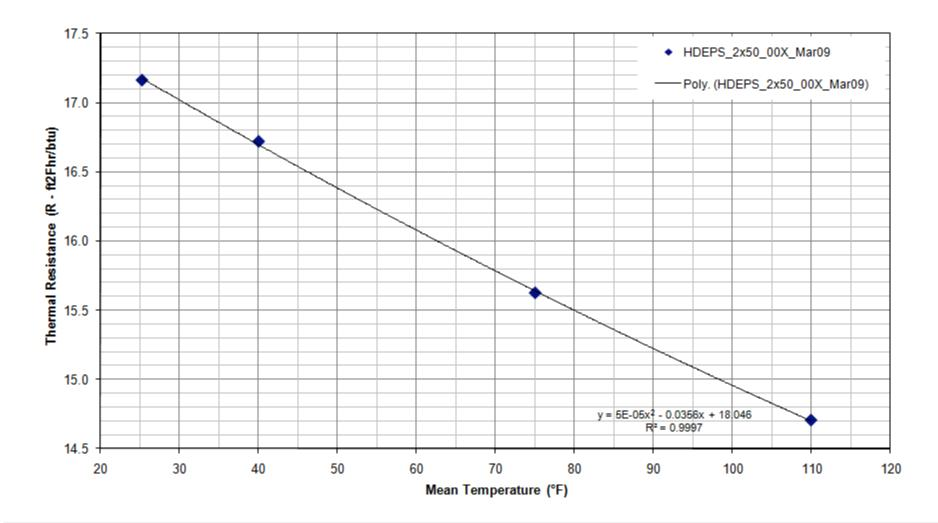
R13 Fiberglass Batt

bsc Building Science

Corporation



R16 High Density EPS

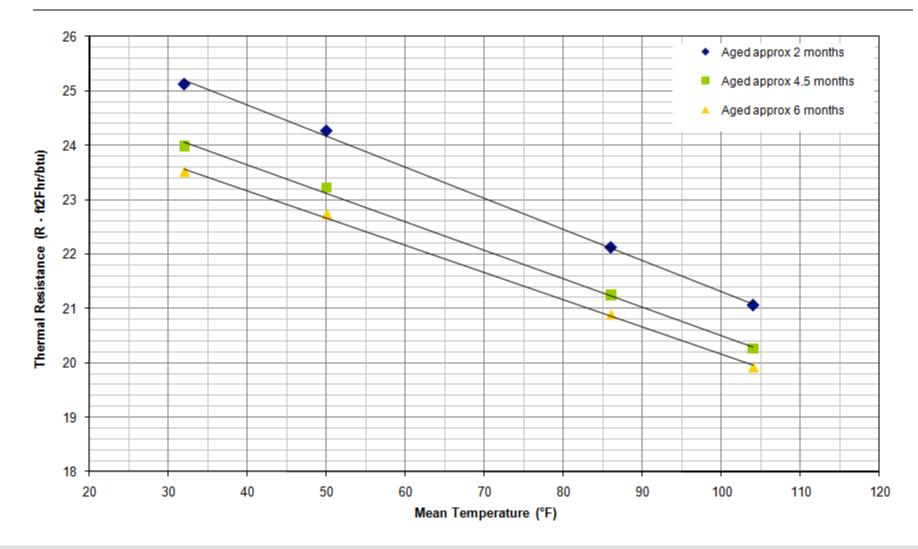


bsc Science Corporation

R20 XPS

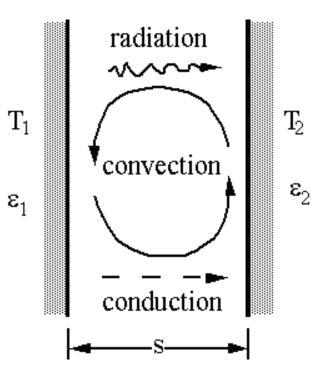
bsc Building Science

Corporation



Air Spaces & Surface Films

- All 3 modes of heat transfer play a role
- The effects are lumped into a coefficient, h_o, which can be used in the conduction equation as an effective conductance





Situation (non reflective surfaces)	RSI Value	R Value
Heat Flow Down 20-100 mm (3/4 to 4 in.)	0.18	1.0
Heat Flow Across 20-100 mm (3/4 to 4 in.)	0.17	0.97
Heat Flow Up 20-100 mm (3/4 to 4 in.)	0.15	0.85



Surface Films

Surface Position	Flow Direction	RSI [m ² K/W]	R [ft²Fhr/btu]	
Still Air (e.g. indoors)				
Horizontal (i.e. ceilings & floors)	Upward	0.11	0.62	
	Downward	0.16	0.91	
Vertical (i.e. walls)	Horizontal	0.12	0.68	
Moving Air (e.g. outdoors)				
Stormy 6.7m/s (winter)	Any	0.03	0.17	
Breeze 3.4m/s (summer)	Any	0.04	0.23	
Average Conditions	Any	0.06	0.34	



Building Enclosure Assemblies

- Building enclosures are typically assemblies of several layers of different materials
- The overall resistance must be calculated

 $R_{tot} = R_1 + R_2 + R_3 \dots$

The conductance of the assembly is then

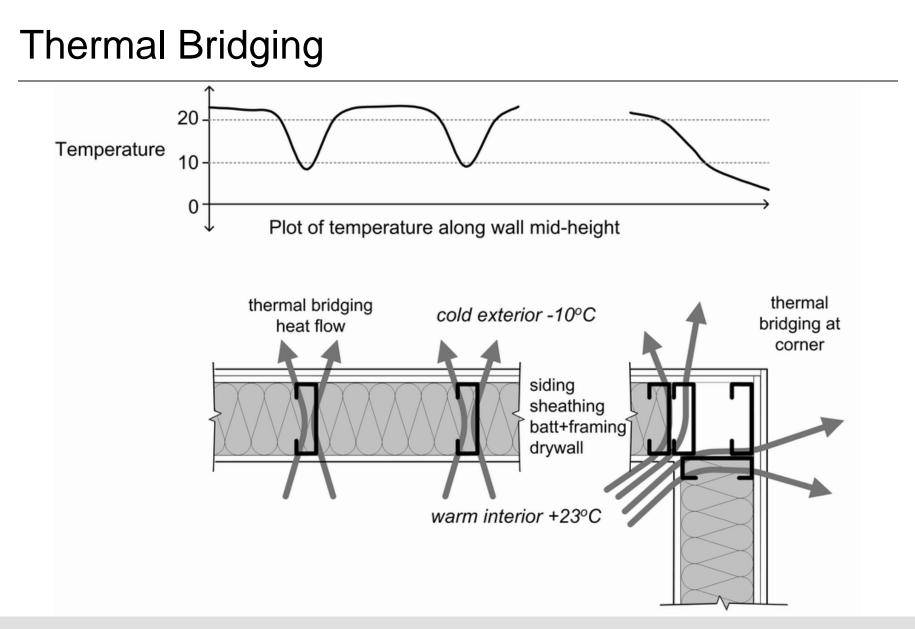
 $U = 1/R_{tot}$



But There Are Complications...

- Material properties change over time
 - Diffusion of blowing agents
 - Shrinking
 - Settling
- Real Weather Conditions
 - Temperature
 - Moisture
- Thermal bridges
- Air movement
- Thermal mass (Not going to deal with this today...)





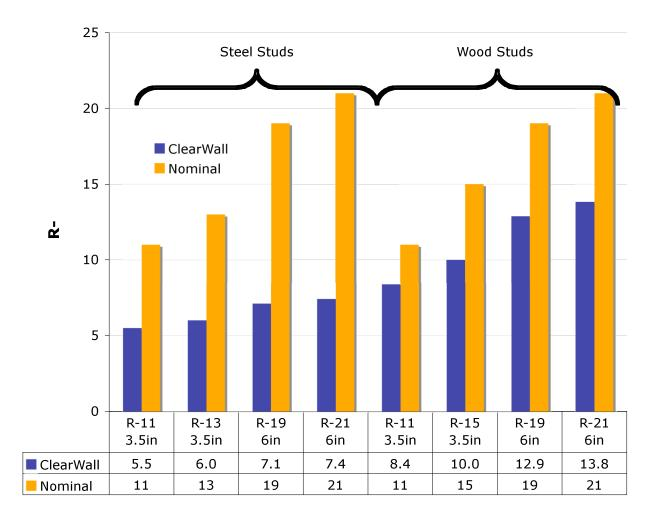


Thermal Bridging

- Heat is 'bridged' across insulation
- Impact higher as R-Value of insulation in stud space increases
- Issues related to cold spots
 - Thermal comfort
 - Aesthetic
 - Durability
- Potential energy issue if
 - Large enough area
 - Intense enough flow (high conductivity)
 - Frequent enough



Energy Impact of Thermal Bridging





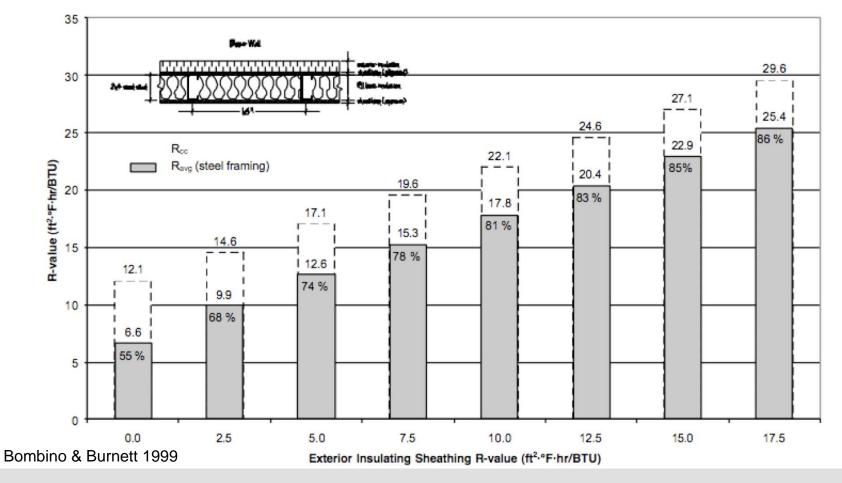
But the Energy Impact May be Worse!

- Energy codes usually define thermal performance using clear wall R-Values
- 2x framed wall @ 16" O/C has a framing factor of ~9.4%
- Houses have become more complicated
- ASHRAE Framing Factor Study suggests that framing factor could be as high as 25%!



Mitigating Thermal Bridges

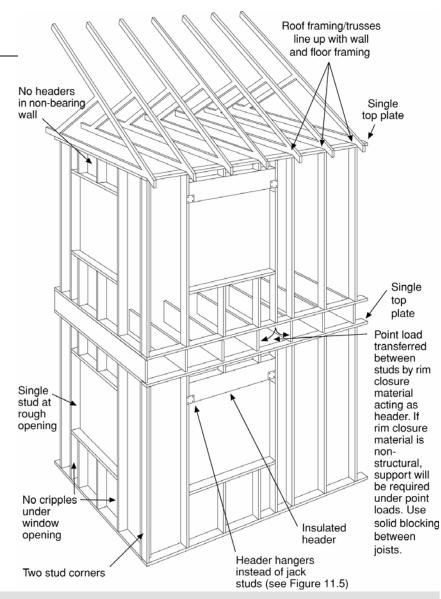
Exterior Insulation





Mitigating Thermal Bridges

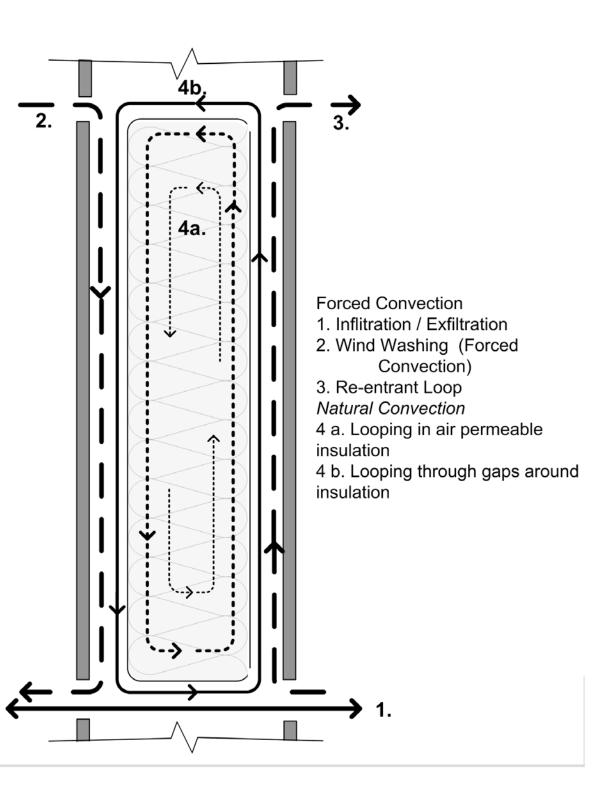
- Simplify Geometry
- Advanced Framing





Airflow

 Air Leakage is only part of the picture

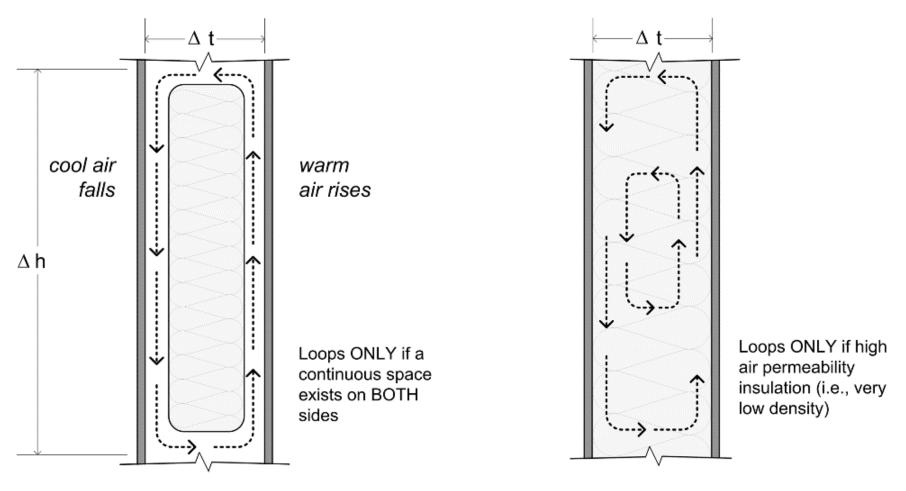




Air Leakage

- Can be easily measured (e.g. blower door)
- Path is rarely straight through
- Energy Impact:
 - Building America requires max air leakage of 1.65 lps/m²@75Pa so associated heat loss would be 0.18 W/m²C (0.031 Btuh/ft²F)
 - For an R20 wall, the nominal conducted heat loss would be 0.28 W/m²C (0.050 Btuh/ft²F)
 - If we ignore thermal bridging & other effects the total heat flow is 160% of expected (i.e. the wall acts like ~R12)
- Real impact hard to determine because of interaction between conductive & convective heat flow (Yarborough & Graves 2006)





A: Air Loops Around Insulation

B: Air Loops Through Insulation



300 25% reduction in R-25,25 U_c/U Value measured for (%) 3/16" (5mm) gap 250 width cavity C, width cavity H between insulation (mm) (mm) 40,10 & sheathing / 200 backup (Lacompte 1991) 42, 8 150 45, 5 47, 3 100 2 6 8 12 14 0 4 10 16 18 20 width gap (mm)



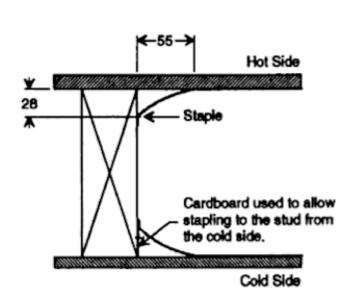
50% reduction in thermal performance for 5/8" (15mm) gap front & back and 1/8" (3mm) gap top & bottom (Trethewen 1991)
1150mm foil-faced EPS
1150mm foil-faced EPS
COLD SIDE
hinged pieces
of EPS
g, variable gap



Gaps in the corners can allow convective loops to bypass heat around the cold air = heavy insulation

Outside

 Measurements suggest a possible 25-33% reduction in R-Value (Bomberg & Brown 2003)



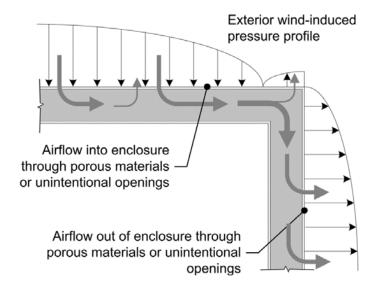


When R-Value Doesn't Measure Up

Air gaps

Wind Washing

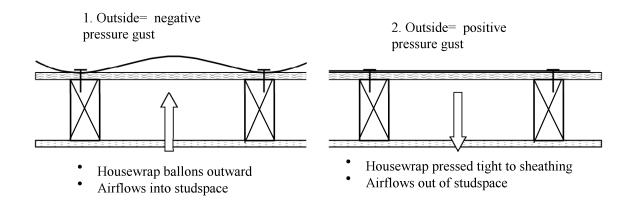
- Wind can easily generate pressure differences of >10Pa
- Outdoor air is driven into, through the wall and back out
- Increase heat flow 10-30% depending on wind speed (Uvloskk 1996)





Wind Pumping

- Deflection of WRB draws indoor air through wall and pushes it back indoors
- Observed in the field but never measured





Controlling Heat Loss due to Airflow

- Install & commission (i.e. measure & address leaks) either:
 - Air Barrier IN & Wind Washing Barrier OUT
 - Air Barrier OUT & Secondary Air Barrier IN
- When using air permeable insulation make sure density is high enough to prevent internal convective looping
- Ensure that insulation is installed tight against at least one side (preferably both) of an insulated cavity
- Avoid gaps at top and bottom of insulation



Summary

- R-Value is a material property that quantifies resistance to heat flow for specific conditions
- Reasonable for materials but probably not real building assemblies under real conditions
- Heat flow in assemblies is complicated by
 - Material properties change over time
 - Real Weather Conditions
 - Thermal bridges
 - Air movement



The Thermal Metric Research Project

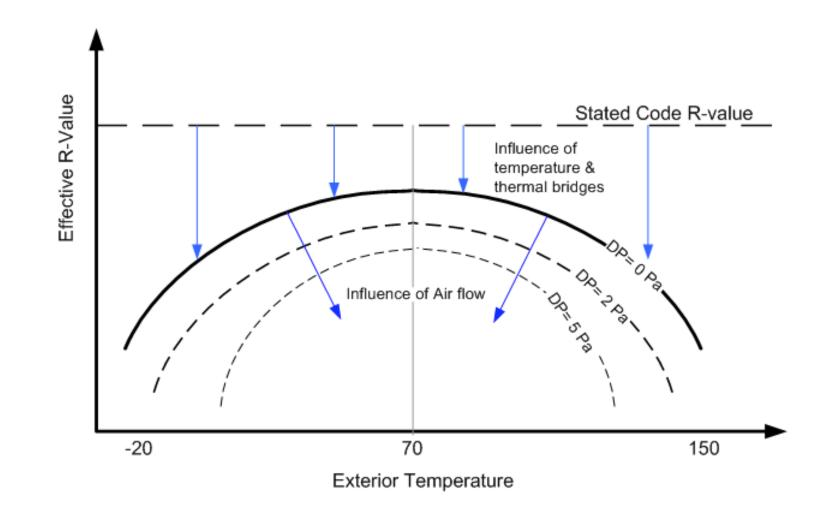
- BSC research project
- Industry Partners
 - Experience & technical support
 - Part funding for testing but 'hands off' arrangement
- Building America
 - Support for literature reviews (i.e. the first half of this presentation), theoretical studies & data analysis



The Thermal Metric Research Project

- Objective: Develop a new metric for thermal performance of building assemblies
- Test Assemblies, not individual Materials
 - ASTM 1363 (rolls in 236 & 976)
- Real temperature conditions
 - Room side at 72°F (22°C)
 - Climate side down to -18°F (-28°C) and up to 136°F (58°C)
- Account for real air movement

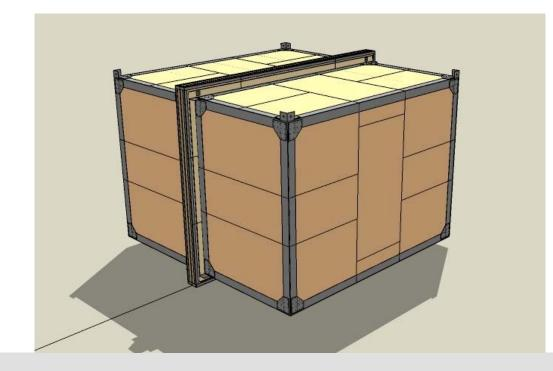




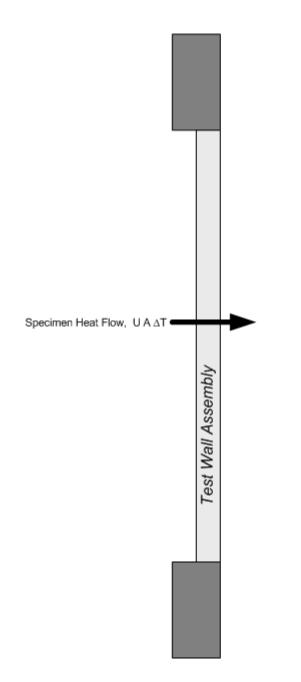


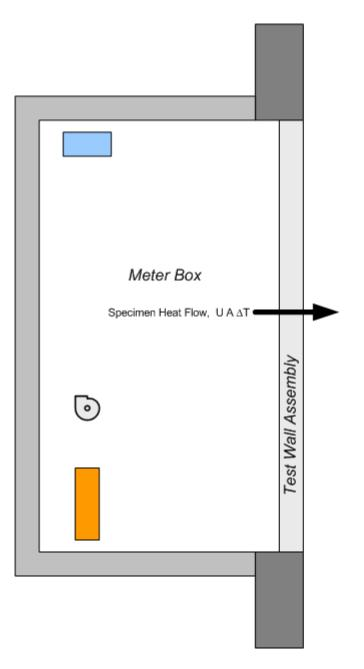
Getting it Done

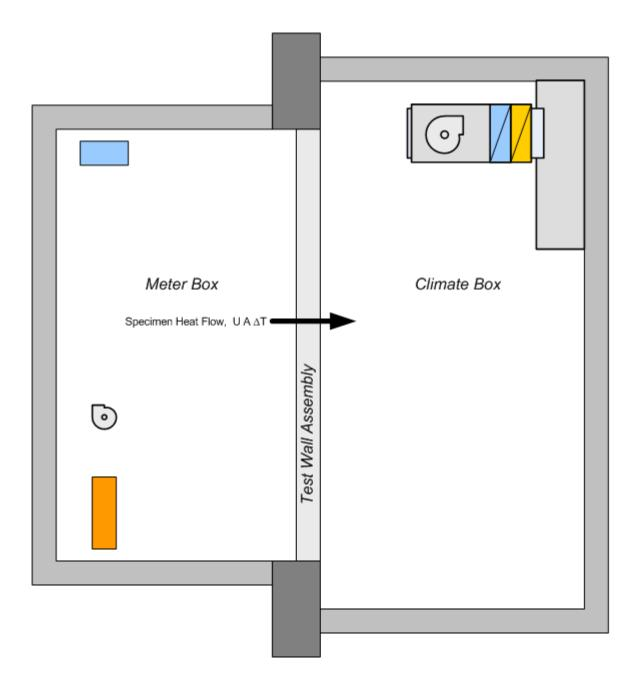
Designing & Building a *Double* Guarded Hot Box

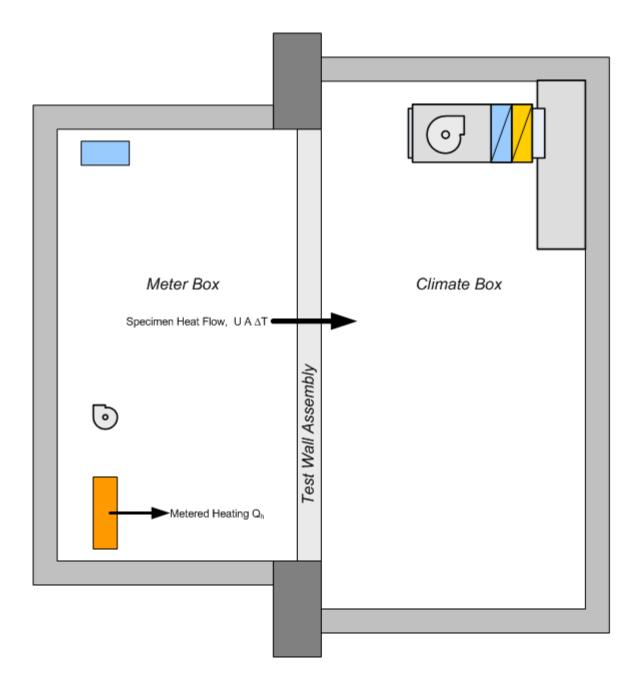


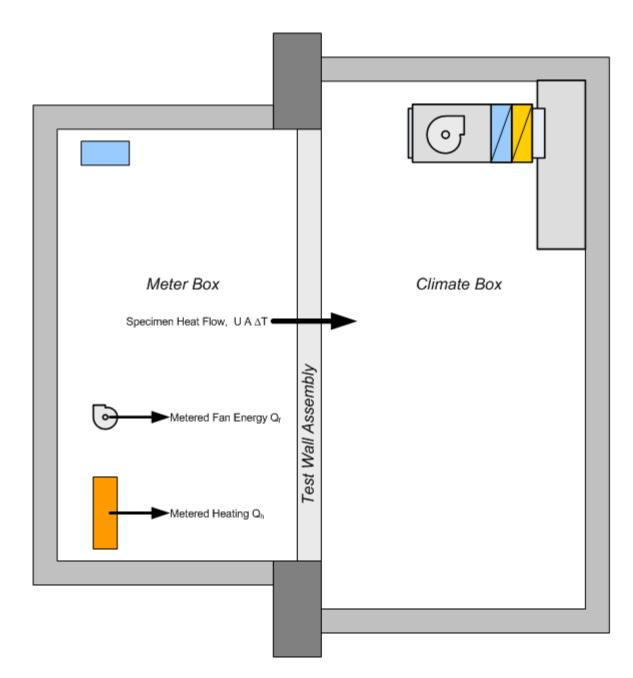


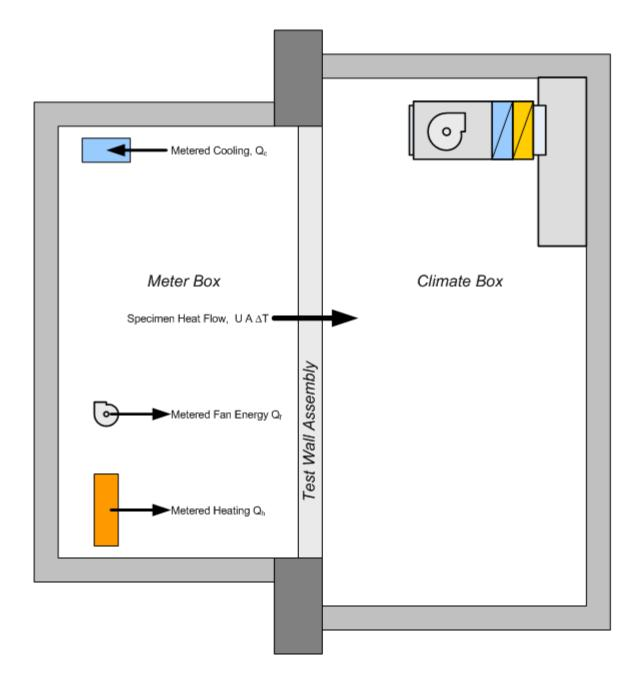


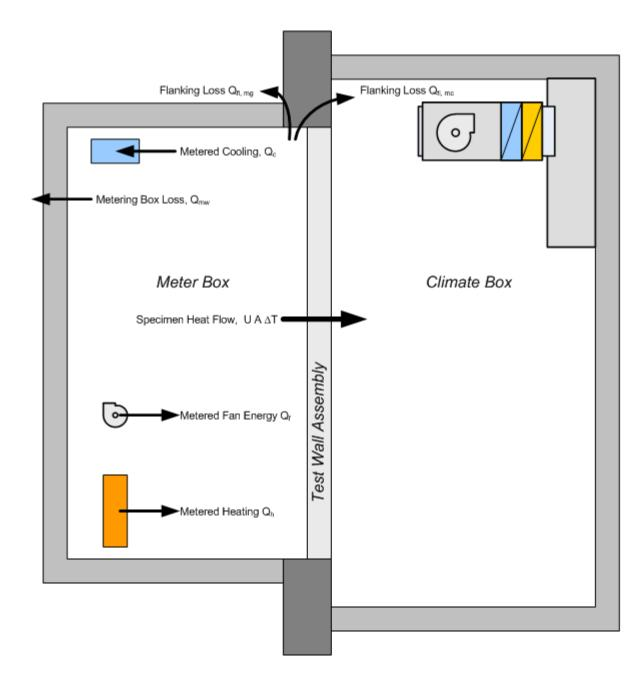


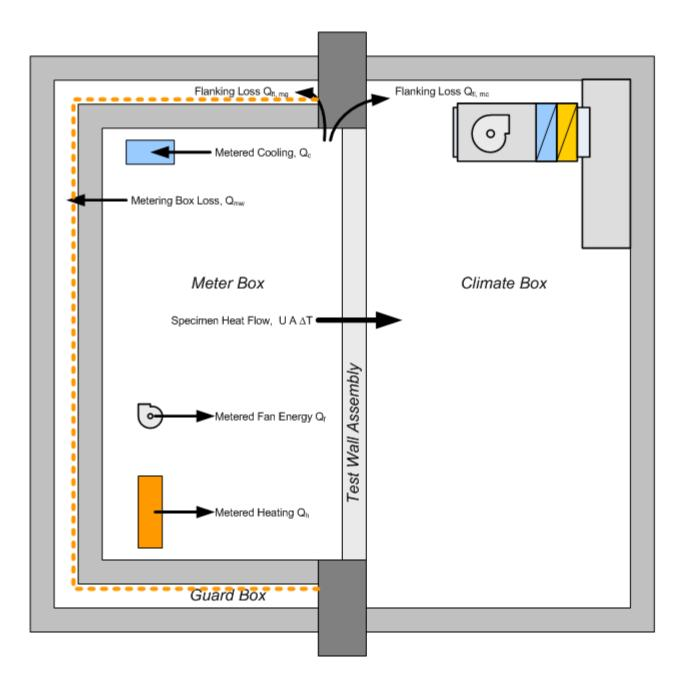


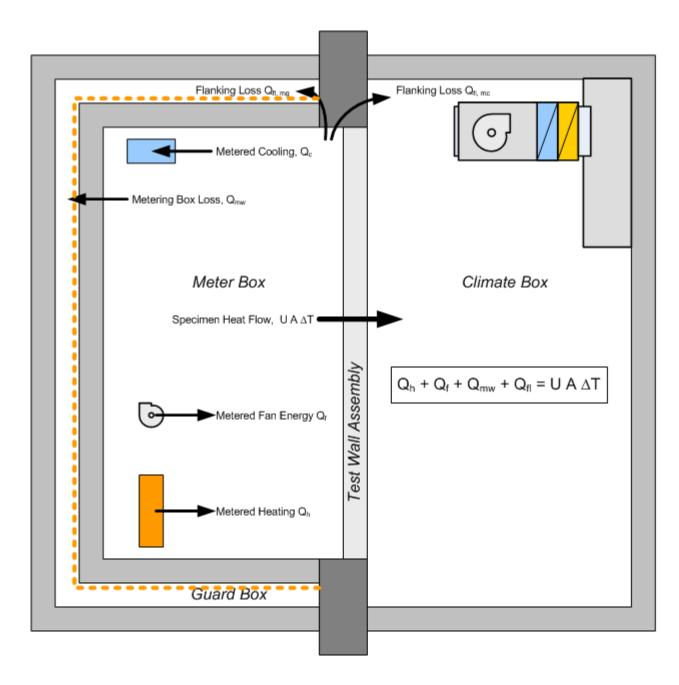























Calibration Runs





Wall Specimen	Air Sealing	22 62 none	22 42 none	22 42 infiltration	22 42 exfiltration	22 2 none	22 -18 none	22 -18 infiltration	22 -18 exfiltration	22 -28 none
		72 / 144	72 / 108	72 / 108	72 / 108	72 / 36	72 / 0	72 / 0	72 / 0	72 / 0
1A	None	Х	Х			Х	Х	Х	Х	Х
1B	In	Х	Х	×		X	X			Х
1C	Out	Х	Х	S	X	IE	SX	X	Х	Х
1D	In+Out	Х	Х	Х	Х	Х	Х	Х	Х	Х



71

Results

- Data from first 32 tests have generated significant discussion
- Watch this summer for published results from first round of testing



Thank You

Questions?

